

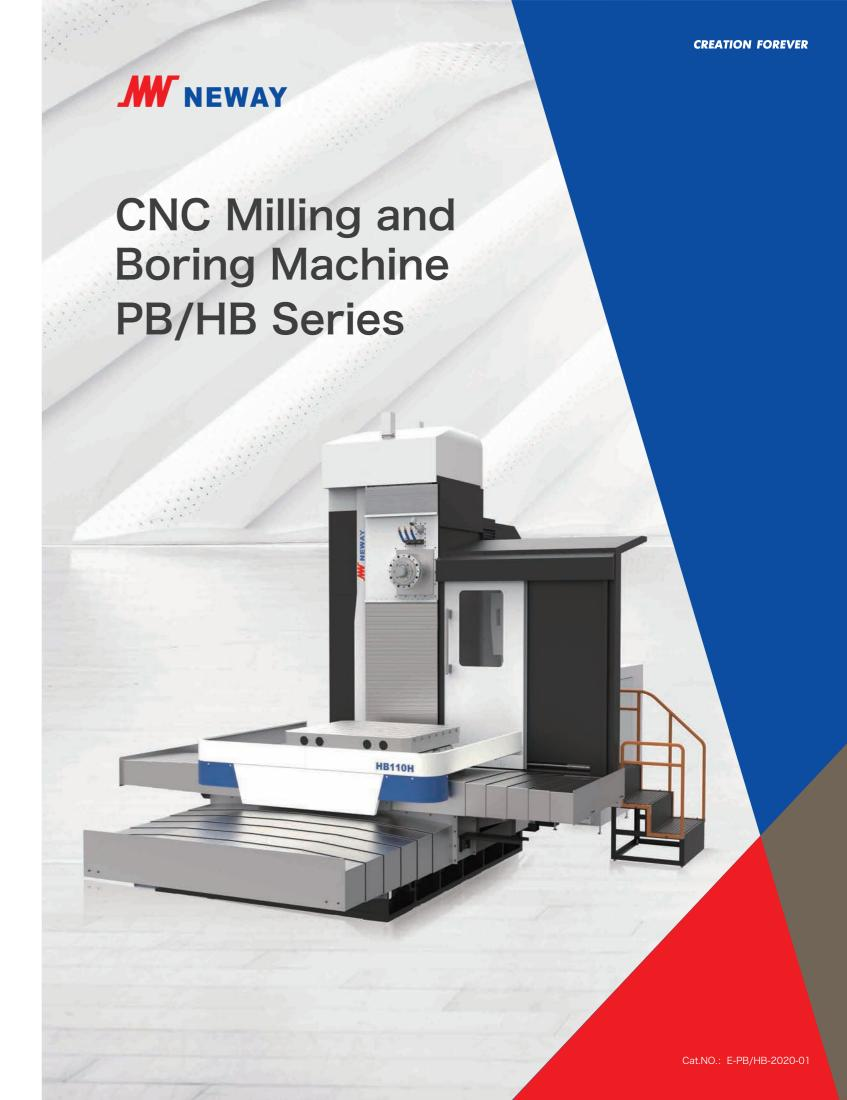
NEWAY CNC EQUIPMENT (SUZHOU) CO.,LTD

No 69 Xunyangjiang Road, Suzhou New District, P.R.China Tel: 86-512-6239 2186 Fax: 86-512-6607 1116 E-mail: cncsale@neway.com.cn www.newaycnc.com

NEWAY CNC (USA),INC.

9757 Stafford Centre Drive Strafford,Texas 77477 USA
Tel: +1 281-969-5800
Fax: +1 281-969-5903
www.newaycnc.us

www.newaycnc.com





Neway CNC Milling and Boring Machine

Neway's diverse New model line-up is designed and engineered to meet the World Class processing needs of several unique and different industries. The uniqueness of many of their zero-defect manufacturing process has won the trust and praise of many repeat customers worldwide.

Deep hole boring is an important content in metal cutting processing —— PB table type and HB cross slide type CNC milling and boring machine can easily complete a variety of processing such as boring, milling, drilling, tapping and curved surface, especially suitable for Deep hole boring of complex and precision box parts is widely welcomed in the machining of national key industries such as aerospace, shipbuilding, railways, mining and metallurgy, engineering machinery, valves, and new energy.

- Key components R&D by Neway independently, like head stock, automatic shifting, haing two model, high-speed high-precision machining and low-speed high-torque machining; high precision rotary table can achieve high precision indexing of 0.001 degree, and the rotation accuracy increased by more than 30%.
- Excellent rigidity and precision. Large-span bed, double-walled structure column, greatly improved rigidity; using rolling composite rail structure and international brands. The transmission components have greatly improved the bearing capacity of the machine tool. The slewing mechanism uses double gears to eliminate backlash to ensure accurate transmission circular grating, effectively guarantee the accuracy of the machine.
- Various options configuration. The milling and boring machine developed by Neway CNC equipment can be easily configured with various extended acc. and functions, such as: tool magazine, cooling through spindle, heavy loading Precision rotary table, right-angle milling head, universal milling head, spindle support sleeve, CNC rotary table, etc.

CONTENTS

01-06 Series-CNC Horizontal Milling and Boring Machine

07-14 HB series-CNC Horizontal Milling and Boring Machine

- 15 Applications
- 16 Humanized Design
- 17 Manufacturing and Inspection
- 18-20 Milling Head(Optional)
- 21 Spindle Support Sleeve (Optional)
- 22 Facing Head (Optional)
- 23 Tool Magazine (Optional)
- 24 Other Options



PB Series-


CNC Table Type Horizontal Milling and Boring Machine

- This series of models adopt a typical horizontal table type structure, with the headstock side mounted, the boring shaft embedded in the milling shaft hole, the worktable placed on the top of the slide and rotatable, and the vertical movement of the column;
- The main shaft is equipped with a gearbox structure design, which is suitable for both high-speed die cutting and general low-speed high -torque machining;
- Complete a variety of processes in one clamping, suitable for big part milling, boring, drilling, reaming, tapping, turning, turning, etc.;
- Widely used in aerospace, shipbuilding, railway, mining and metallurgy, engineering machinery, valves, new energy and other industries.

PB130H

- Telescopic precision spindle is composed of boring shaft, milling shaft, broach device and so on.
- The spindle cooling adopts a high-performance oil -cooled temperature control device, which can automatically and accurately cool all the bearings, gears and other mechanisms inside the spindle to effectively reduce thermal deformation and ensure processing accuracy.





Precision Gear Transmission Headstock

Two-speed transmission, independently developed by Neway

The closed headstock structure design provides a highly rigid foundation for heavy cutting.







- High-quality cast iron HT300
- Secondary aging ensures stable accuracy
- Optimized design through finite element to ensure high rigidity
- Streamlined design without redundant structure

	Worktable Options							
Worktable	worktable size (mm)	1400×1600	1600×1800 2000×2000 2000×2500			2000×2000		
	Max. loading (T)	8		20				
	X axis travel (mm)	2500		3000		3000	4000	
Type	PB110H	option	option	option	option	option	option	
Туре	PB130H	option	option	option	option	option	option	


Double-cylinder Nitrogen Oil Mixed Counter Weight Structure

PB110H / HB110H / HB110U adopts double balance cylinder nitrogen oil mixed weight structure. This balance system uses the principle of accumulator to balance the weight of the headstock by gas pushing oil. No external power equipment is needed. Fast response, no noise, can improve the quality of parts processing. Compared with air pressure counterweight, nitrogen liquid counterweight has the advantages of high accuracy, stable system, energy saving, noise reduction and environmental protection. The double balance cylinder structure has double balance points, which effectively improves sagging, and has higher accuracy and stability.



High Rigid Bed


- Three-axis mobile full-stroke support to ensure long-term accuracy;
- The three-axis guide rails are designed with high rigidity, which greatly improves the rigidity and heavy cutting ability;
- Large contact surface, large span, better rigidity and stability.



Precision High Rigidity Steel Inlaid Rail

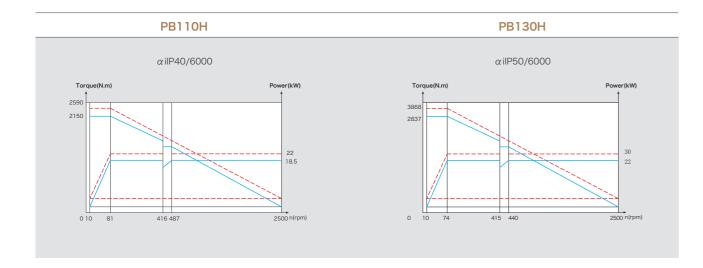
Box and Linear Composite Guide Way

 The slide blocks are in contact with the box and linear way surface at the same time, haing the both advantage of high rigidity and smooth, effectively avoiding the defects of hard rail crawling and shaking.



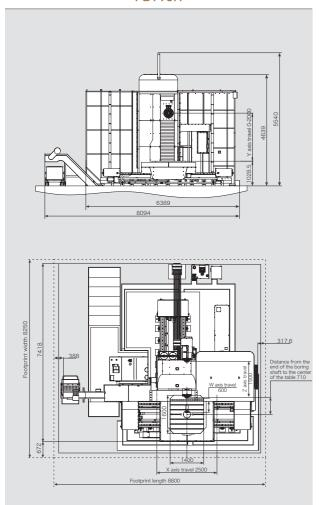
05

Spindle Power Torque Diagram

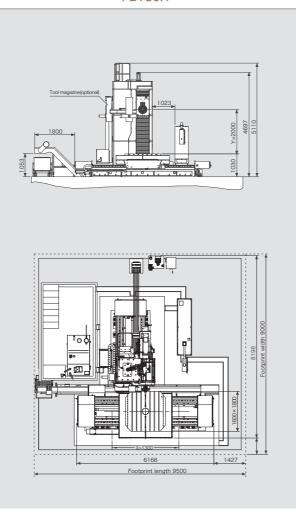


External Dimensions





PB130H



<u> </u>	Worktable Size			
	WOI KLADIE SIZE	mm	1400×1600	1600×1800
l IV	Max. Worktable loading	kg	8000	15000
Т	T slot width	mm	28	28
N	Min. table indexing	-	0.001°	0.001°
	Max. worktable speed	r/min	2	2
Woking capacity V	Worktable travel X	mm	2500	3000
S	Spindle box travel Y	mm	2000	2000
С	Column travel Z	mm	1500	1600
S	Spindle axial travel W	mm	600	800
V	Workable travel B	۰	360	360
Travel R	Rapid speed X/Y/Z/W	m/min	10/10/10/4	10/10/10/4
N	Motor power	kW (30min)	18.5/22	22/30
S	Spindle speed	rpm	10-2500	10-2500
S	Spindle taper	-	BT50	BT50
Spindle	Pull stud size	-	P50T-1	P50T-1
	Boring shaft dia.	mm	Ф110	Ф130
N	Max. boring shaft tensile	N	15000	25000
N	Milling shaft end dia.	mm	Ф221.44	Ф221.44
N	Max. milling shaft torque	N.m(30min)	2150/2590	2837/3868
Т	Tools (option)	-	[40 (chain type)]	[40 (chain type)]
Tool	Tool size	-	MAS403 BT50	MAS403 BT50
	Max tool dia/length/weight	mm/mm/kg	Ф125/400/25	Ф125/400/25
N	Max tool diameter(empty neighbor cell)	mm	Ф250	Ф250
Р	Positioning accuracy X/Y/Z	mm	0.02	0.02
R	Repositioning accuracy X/Y/Z	mm	0.015	0.015
IVIACIIIIIE	Positioning accuracy(W)	mm	0.025	0.025
accuracy	Repositioning accuracy(W)	mm	0.02	0.02
Р	Positioning accuracy(B)	-	15"	15"
R	Repositioning accuracy(B)	-	7"	7"
C	CNC system	-	NEWAY FANUC [SIEMENS]
А	Auto chip conveyor	-	Single screw+Chain plate	Chain plate
Other N	Machine power capacity	KVA	80	85
С	Dimension(L×W×H)	mm	8094×7418×5540	8100×8198×5110
N	Machine weight	kg	32000	40000

Standard configuration:

X/Y/Z axis encoder, B axis circular encoder, spindle oil cooling, chip cooling external cooling device, accessory trolley, water receiving tray, operation platform, operation protection

Optional configuration

Tool magazine, tool internal cooling device (ie, center water), boring shaft support sleeve, right-angle milling head, universal milling head, Facing head, tool measurement, etc.

PB Series-

CNC Horizontal Milling and Boring Machine

- This series of models adopt a typical cross slide layout, with fixed columns and side-mounted headstock. The worktable can be rotated by the cross slide and the main shaft can be extended.
- Equipped with high-speed headstock with precision gears, which can be used for both high-speed light cutting and low-speed heavy cutting. One machine is multi-purpose;
- Complete a variety of processes in one clamping, suitable for large part milling, boring, drilling, reaming, tapping, turning, turning, etc.;
- It is widely used in aerospace, shipbuilding, railway, mining and metallurgy, engineering machinery, valves, new energy and other industries. It is the preferred equipment for processing parts such as boxes, housings, and bases.

HB110H

- It adopts precision gear transmission spindle box structure, equipped with precision high rigidity telescopic spindle, imported high precision spindle bearings;
- Equipped with precise constant temperature oil cooling system to effectively control the thermal extension of the spindle.
- High torque 3000Nm, high speed 3000rpm.











Cross type milling and boring machine (full protection optional)



• The horizontal movement of the table — X axis

09

HB110U

- This model adopts a typical cross slide layout, with fixed columns and side-mounted headstock. The table can be rotated by the cross slide and the main shaft can be extended;
- The main shaft consists of one facing spindle, one milling spindle , and one boring spindle;
- Complete a variety of processes in one clamping, suitable for large parts milling, boring, drilling, reaming, tapping, turning, turning, etc.;
- It is widely used in aerospace, shipbuilding, railway, mining and metallurgy, engineering machinery, valves, new energy and other industries. It is the preferred equipment for processing parts such as boxes, housings, and bases.



HB110U

- The horizontal movement of the table X axis
- The headstock moves up and down Y axis
- Longitudinal movement of the saddle Z axis
- Axial movement of boring axis W axis
- Rotary motion of worktable —— B axis
- Facing head slider movement-U axis
- Three-layer spindle structure, the boring axis rotates with the milling axis; the facing head disc can rotate independently, and can also rotate at the same time as the milling axis —— SP axis



NC Horizontal Facing Head

- The spindle composed of three layers of spindle, one facing head spindle, one milling shaft and one boring shaft. The boring spindle is equipped with a loose broach device;
- The facing head and its spindle are installed in the spindle box; the
 milling spindle support sleeve is installed in the facing head spindle
 and can rotate independently; the boring spindle is embedded in the
 milling spindle, which can be axially telescopically moved and kept
 synchronized with the milling spindle;

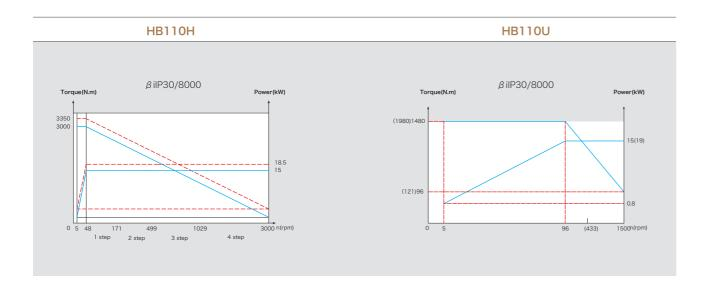


Spindle Power Torque Diagram

- HB series models adopt high rigidity overall heightened bed design, lightweight sliding saddle structure, ensuring low speed heavy cutting and high speed light cutting, high efficiency, high precision and high reliability;
- The bed adopts multi-point support, and the structure design is user-friendly, highly pleasant, and easy to assemble, maintain and maintain.

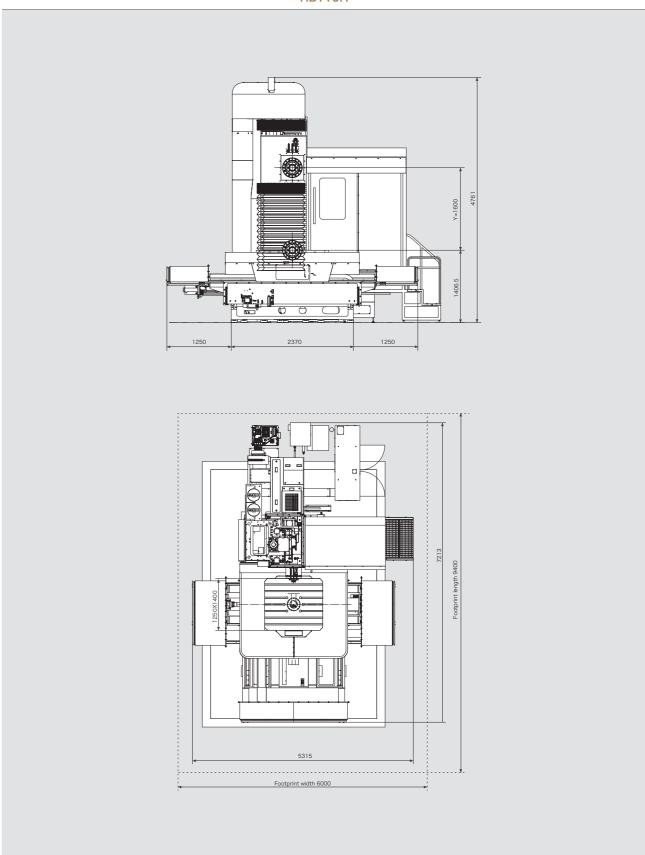


Spindle Power Torque Diagram

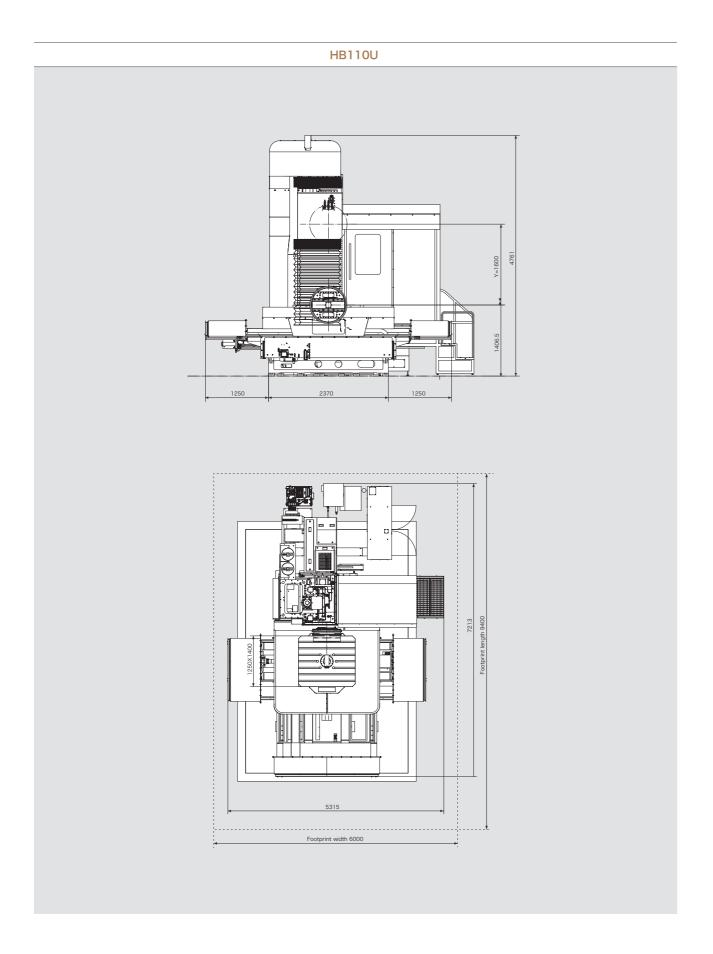


External Dimensions

HB110H







	Item	Unit	HB110H	HB110U	
	Worktable Size	mm	1250×1400	1250×1400	
	Max. Worktable loading	kg	5000	5000	
	T slot width	mm	28	28	
	Min. table indexing	0	0.001	0.001	
	Max. worktable speed B	rpm	2	2	
	Max. worktable travel X	mm	1800	1800	
Woking capacity	Spindle box travel Y	mm	1600	1600	
	Column travel Z	mm	1400	1400	
	Spindle axial travel W	mm	600	600	
	Facing head slider moves radially U	mm	/	200 (±100)	
	Workable travel B	0	360(any angle)	360(any angle)	
	Spindle cneter line to woktable	mm	0~1600	0~1600	
	Spindle terminal to center line of worktable	mm	-25~1975	-130~1870	
	Rapid speed X/Y/Z/W/U	m/min	5/5/5/3	5/5/5/3/2.5	
Travel	Max. cutting feed speed X/Y/Z/W/U	m/min	3/3/3/2	3/3/3/2/1	
	Boring shaft dia.	mm	φ110	φ110	
	Milling shaft end dia.	mm	Ф221.44	/	
	Spindle taper	-	BT50	BT50	
	Pull stud size	-	MAS403 P50T-1	MAS403 P50T-1	
Spindle	Motor power	kW	15/18.5	15/18.5	
	Spindle speed	rpm	5~3000	5~1500	
	Max. milling shaft torque	N.m	3000/3651 (30min)	1480/1980(30min)	
	Max. boring shaft tensile	N	20000	20000	
	Facing head dia.	mm	/	φ670	
Facing	Facing head speed	rpm	/	7-165	
head	Max. Facing head torque	N.m	/	2522/3380(30min)	
	Tools (option)	mm	[40(chain type)]	[40(chain type)]	
	Tool size	mm	MAS403 BT50	MAS403 BT50	
Tool	Max tool dia/length/weight	mm	Ф125/400/25	Ф125/400/25	
	Max tool diameter (empty neighbor cell)	"	Ф250	Ф250	
	Min. setting unit	"	0.001	0.001	
	Positioning accuracy X/Y/Z/W/U	-	0.02/0.02/0.02/0.02	0.02/0.02/0.02/0.02/0.035	
	Repositioning accuracy X/Y/Z/W/U	-	0.015/0.015/0.015/0.015	0.015/0.015/0.015/0.015/0.02	
Machine accuracy	Positioning accuracy B	-	15	15	
accar acy	Repositioning accuracy B	-	7	7	
	CNC system	-	NEWAY FANUC [SIEMENS]	NEWAY FANUC [SIEMENS]	
	CNC coordinate axis number	mm/mm/kg	5 axis four linkage	6 axis four linkage	
	Auto chip conveyor (option)	mm	[Chain-plate chip remover	(two)+ external cold water tank	
Other	Machine power capacity	kVA	60	60	
Other	Air source/pressure	-	500L/min 6~8bar	500L/min 6~8bar	
	Dimension(L×W×H)	mm	7213×5315×4761	7213×5315×4761	
	Machine weight	kg	21000	21300	

Standard configuration:

B-axis circular grating, operating table, operating room, water tray, full protective cover for bed, full protective cover for column

Optional configuration:

Tool magazine, chip conveyor, tool external cooling (large water tank), tool internal cooling (center water), X / Y / Z / W axis linear scale, workbench protection room, complete machine protection, tool detection, etc.

HB110H: Boring shaft support sleeve, right-angle milling head, extension milling head, universal milling head, Facing head, etc.



Applications

Humanized Design









- 01 Semi-protection in the operation room:


 It is safe and comfortable
- to prevent the iron chips from splashing and easy to clean.
- **02** Safety climbing ladder: easy for machine maintenance.
- 03 Ladder for loading and unloading workpieces: convenient for loading and unloading, safe and reliable.
- **04** Rotatable operation panel: can be rotated to the best position for smoother operation.






Manufacturing and Inspection

Milling Head(optional)









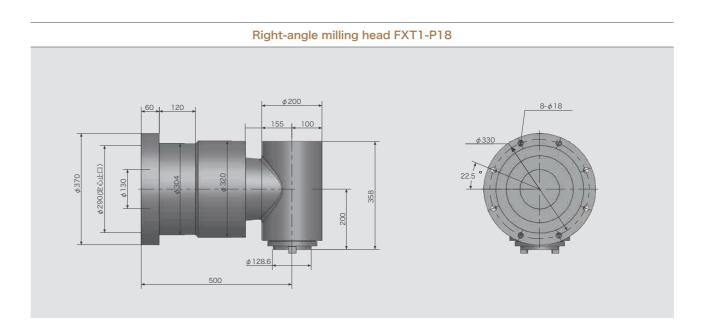


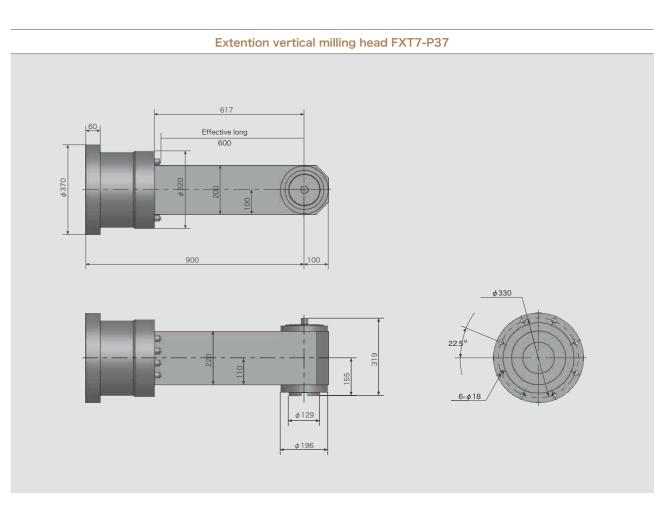






- 01 Geometric accuracy detection
- 02 Laser interferometer accuracy test
- 03 Parallelism detection
- 04 Three-coordinate detection
- 05 Precision cutting test
- 06 Scraping
- 07 Heavy cutting machining test
- 08 hole precision machining test

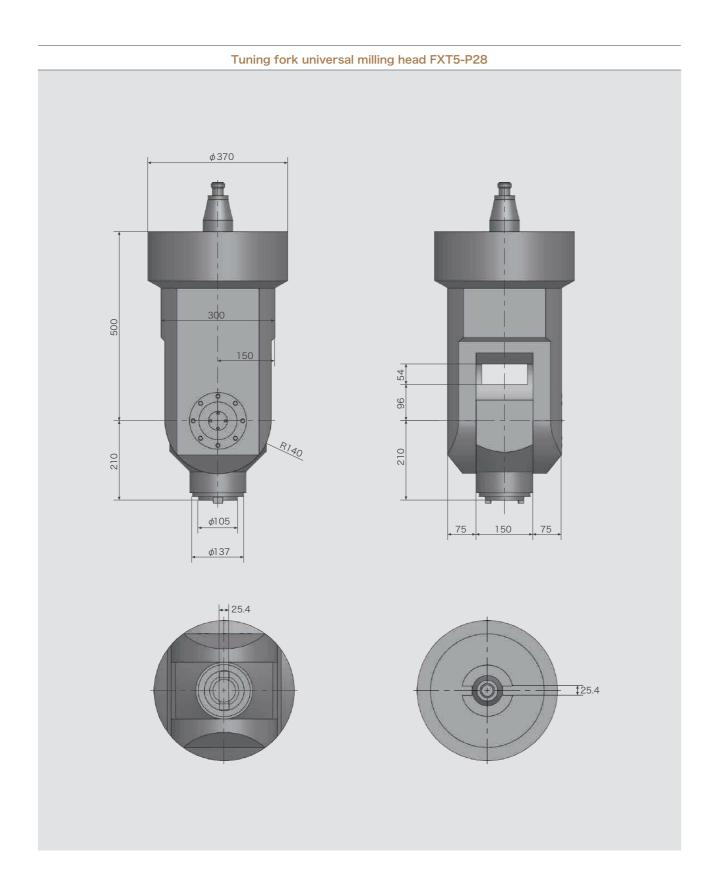




18



Milling Head(optional)



Milling head selection configuration table

Milling head model	FXT1-P18	FXT7-P37	FXT5-P28		
Transmission ratio	1:1	1:1	1:1		
Speed (rpm)	2000	1000	1000		
Torque (Nm)	1000	1000	1000		
Power (kW)	18	22	28		
Tool interface	BT 50	BT 50	BT 50		
A-axis rotation	/	/	±120°/Manual swing (turbine worm)		
C-axis rotation	Manual swing (turbine worm)	5° x72 automatic indexing		
Tool draw	Manual	Manual	Manual		
Milling head assembly	Manual	Manual	Manual		
PB110H	Option	Option	Option		
PB130H	Option	Option	Option		
HB110H	Option	Option	Option		

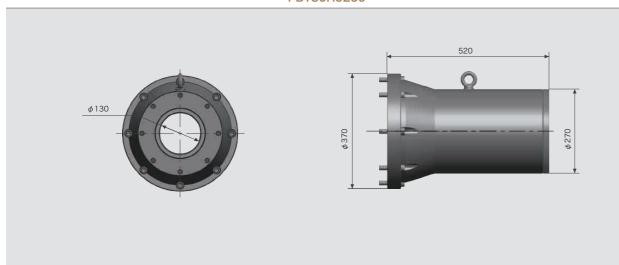
20

2

Spindle Support Sleeve(optional)

HB110H5250

PB130H5250



Spindle support sleeve selection configuration							
Right-angle milling head model	HB110H5250	PB130H5250					
Boring shaft hole diameter (¢mm)	110	130					
Support sleeve stroke length (mm)	400	490					
Speed (rpm)	3000	2500					
Spindle support sleeve installation	Manual	Manual					
PB110H	Option	Option					
PB130H	Option	Option					
HB110H	Option	Option					

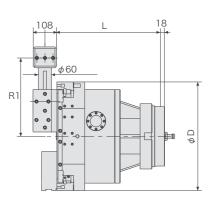
Facing Head(optional)

CNC Facing Head

Neway's facing head selection configuration							
Model	NWM-FH50-01	NWM-FH63-01	Note				
Diameter ΦD (mm)	500	630					
Length L	531	531	Recommended				
Turning tool radius R1	360	425					
Transmission ratio of spindle stroke and block movement	1:2	1:2					
Max. speed (rpm)	200	150					
Block travel U axis (mm)	130	200					
Feeding rate (mm/min)	1-400	1-400					
Max. working dia (mm)	800	1000					
Tool holder Qty	2	2					
Weight (kg)	272	305					
PB110H	Option						
PB130H	Option	Option					
HB110H	Option						



Neway design and madefacing head



Originally imported NC rotary table, which can be used to clamp standard tools or special tools, which can complete single and composite processing.



Can be equipped with coolant system to extend tool life, increase cutting speed and ensure surface processing quality.



options with balance weight, self-balancing, can realize high-speed processing without obvious vibration.



Tool Magazine(optional)

Other Options



Column-type chain magazine



Floor-type chain magazine

The tool magazine adopts a set of imported professional manufacturers' products with reliable quality and stable performance. The tool magazine can be selected according to user needs.

Þ,	Number of tools	24 40		60	80	120
	Tool holder type	MAS403 BT50				
ATC Tool	Pull stud type MAS403 P50T-1					
<u>ŏ</u>	Max. tool diameter/length/weight	Ф125/400/25				
	Max. tool diameter(no adjacent tool)	Ф250				
Model	PB110H	Option	Option	Option	/	/
del	PB130H	/	Option	Option	Option	Option

	Number of tools	24	40	60	80	120
Þ.	Tool holder type MAS403 BT50					
ATC Tool	Pull stud type MAS403 P50T-1					
<u>ŏ</u>	Max. tool diameter/length/weight Φ125/400/25					
	Max. tool diameter(no adjacent tool)	Φ250				
M o	HB110H	Option	Option	/	/	/
Model	HB110U	Option	Option	/	/	/













- 01 Deep hole boring bar
- 02 Tool breakage detection device
- 03 Cooling through spindle
- 04 Linear scale
- 05 Chip conveyor